



Saint-Gobain carbon neutrality: leading towards sustainable Building & Industry



THE CHALLENGE IS TO MEET GROWING NEEDS WITH LESS CARBON & RESOURCES









A J Passenger transport 2015-2050

Saint-Gobain's solutions play a critical role in addressing these challenges





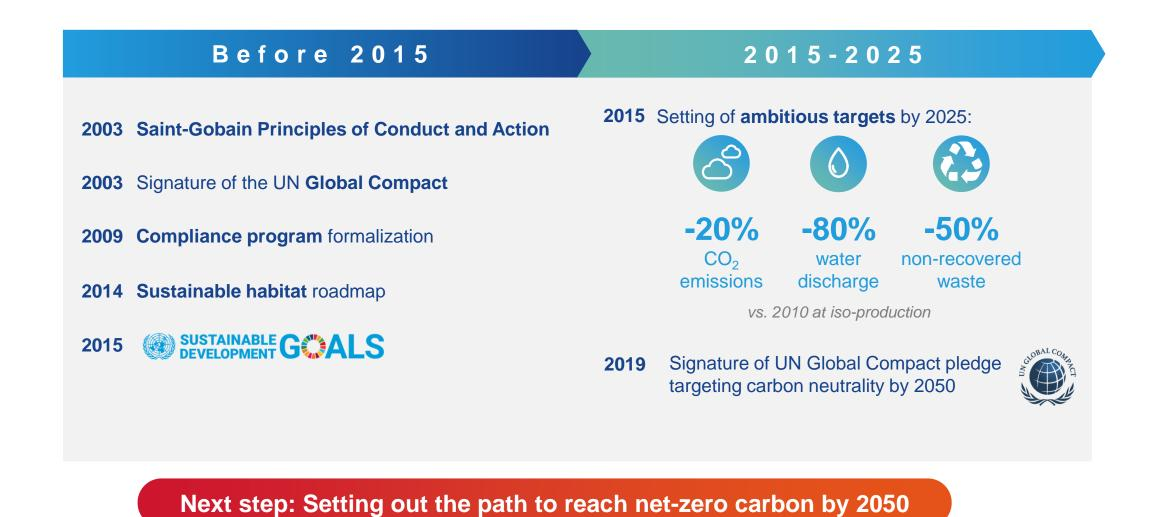
Our CO₂ Roadmap

Embedded in our CSR Roadmap

Solidifies our status as an ESG leader



SUSTAINABILITY: A LONG-STANDING COMMITMENT FOR SAINT-GOBAIN



_____SAINT-GOBAIN

ON OUR WAY TO CARBON NEUTRALITY, 2030 IS OUR NEXT MILESTONE

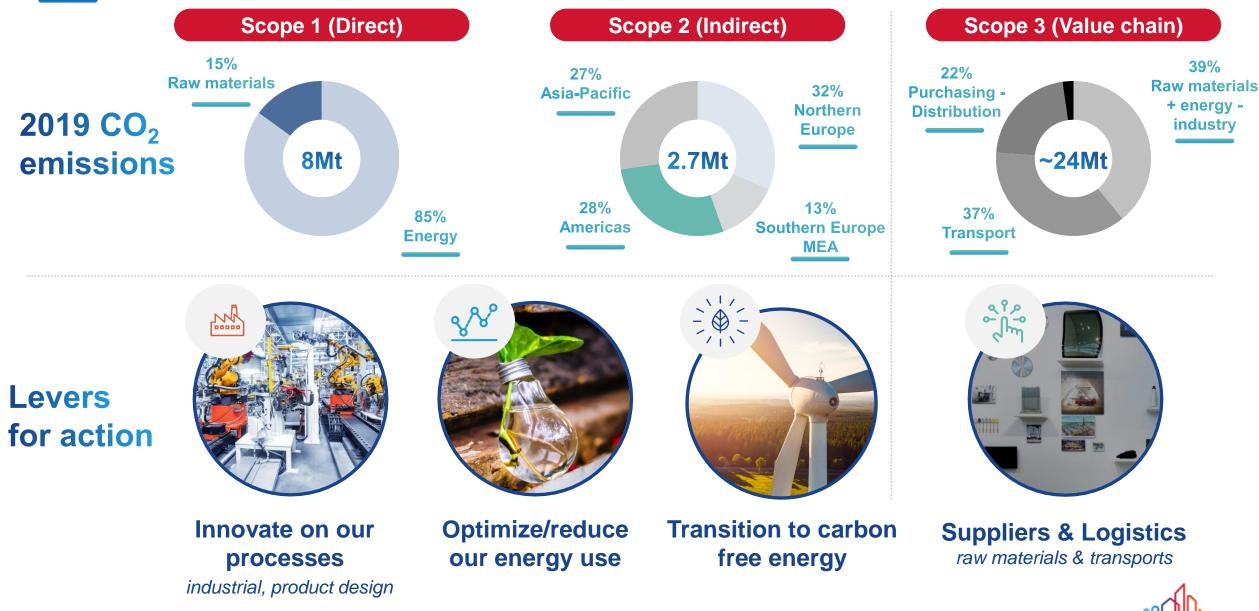


In our solutions offering

- Offer the best low-CO₂ and sustainable solutions in our markets
- Enable our customers to decarbonize their processes

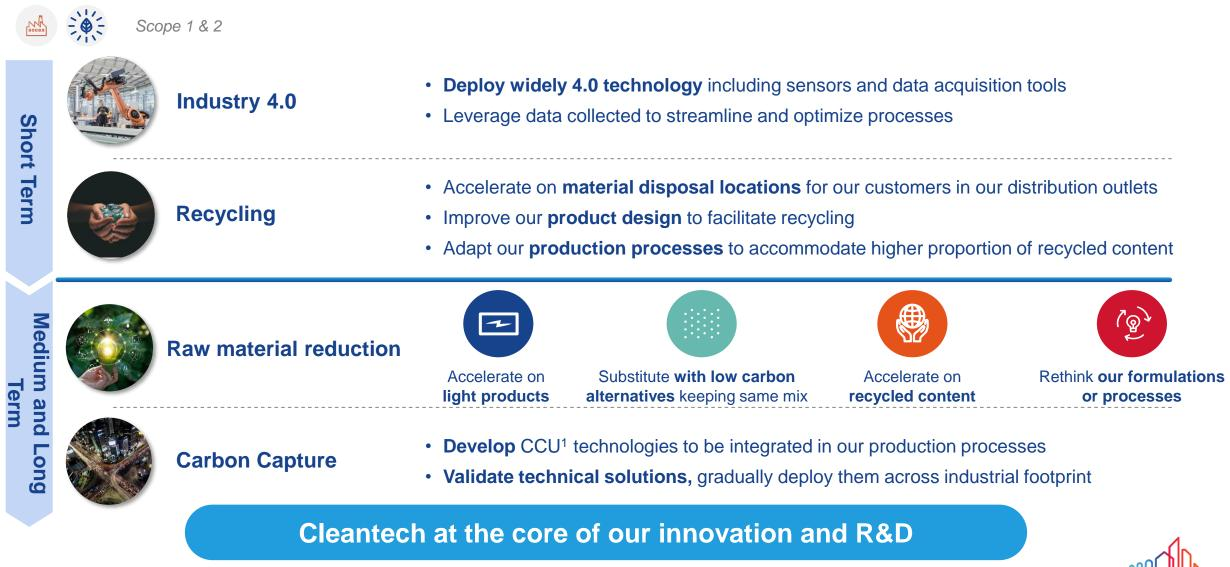


WE ACT UPON ALL 3 EMISSION SCOPES



SAINT-GOBAIN

INNOVATE ON OUR PROCESSES: LEVERAGE OUR UNIQUE GREEN INNOVATION CAPABILITIES



REDUCE ENERGY USE/TRANSITION TO CARBON FREE ENERGY: OPTIMIZE NOW, SHIFT TO CLEAN ENERGY FOR MEDIUM TERM

	•			
88° = ?	Scopes 1 and	² Short Term	Medium an	d Long Term
Fuel & others	~€1.1bn 5%	Reduce consumption	Develop technology to transition away from fossil fuels	Shift our mix to green electricity
Natural Gas	45%	 Maximize energy efficiency Leveraging industry 4.0 and data analytics Implementing heat capture 	Transition according to local energy mix	Market mechanisms Green Certificates Power purchase agreements (PPA)
Electricity	50%	and reuse	Fossil fuels Green hydrogen or synthetic fuel	18% of total electricity consumption in 20 Direct investments in renewables
202	Of Energy bill		Direct electrification	Glass plant in India: Solar panels on roof producing ~4GWh for plant

SAINT-GOBAIN

SUPPLIERS & LOGISTICS: TACKLE EMISSIONS IN SUPPLIERS & TRANSPORT

Engago

Scope 3

Engage all our suppliers

Reduce

emissions

from

transport

Levers

- Responsible purchasing charter
- SBT approach adoption
- Data transparency
- Benchmarking, selection
 criteria



Benchmark suppliers, select them taking into account CO₂ emissions 89% of non-trade suppliers & 86% of trade suppliers covered by Supplier charter

م٩٥

Gather detailed CO₂ emissions and other sustainability data (questionnaires, common approach + testing)



Engage large emitters to adopt SBT approach

(focus on cement, soda ash, paper, distribution suppliers)

Levers

- Optimize logistics
- Improve fuel efficiency
- Use decarbonized fuels
- Replace road by rail & water



Fret21: part of COP21, to push carriers to cut CO_2 emissions



Examples of key actions

Key actions

Evoluvert: NGV¹-fueled trucks in Point.P distribution centers



Control Tower: truck filling rate monitor, route optimization in LATAM

_____SAINT-GOBAIN

Leverage our impact on the value chain

STRONG COMMITMENT TO SUPPORT OUR PATHWAY TO CARBON NEUTRALITY



ESG metrics part of long term management incentives

 CSR targets relative weight at 20% in 2020 up from 15% with CO₂ emissions accounting for 10% (vs. 5% previously)

Internal carbon prices

- 30€/t for industrial investments
- 100€/t for R&D investment in breakthrough technology

Annual CAPEX and R&D investments over the next ten years





Our CO₂ Roadmap

Embedded in our CSR Roadmap

Solidifies our status as an ESG leader



WE PLACE CORPORATE SOCIAL RESPONSIBILITY AT THE HEART OF OUR BUSINESS MODEL



BUSINESS ETHICS To share our values with our

stakeholders to build together over the long term



HEALTH & SAFETY Our first responsibility is to guarantee the health and safety of our employees and our stakeholders



CLIMATE CHANGE

To contribute to the emergence of a low-carbon economy capable of preserving the common good



CIRCULAR ECONOMY

To change the way we design, produce and distribute our products and solutions to develop the circular economy



INCLUSION & DIVERSITY To have broadly diverse teams to build an open and engaging corporate culture



LOCAL & INCLUSIVE VALUE CREATION To be a corporate citizen everywhere



WE ARE MAKING PROGRESS ON ALL OUR PILLARS (1/3)



Share our values with our stakeholders to build together over the long term

Our achievements

Ethics

93% of new managers trained in Principles of Conduct & Action

Responsible purchasing

89% Non-trade suppliers covered by the supplier charter

86% Trade suppliers covered by the supplier charter

Compliance

100% of managers trained in competition law

89% of new managers trained in anti-corruption program



Health & Safety for all the employees

2.2 Total Recordable Accident Rate (TRAR) down from 9.9 in 2010*

Committed to reduce our TRAR below 2 by 2025

Health charter for our employees, clients, suppliers and neighbours

For and with our stakeholders

Main priority during pandemic crisis Adapted our processes to interact safely amongst our employees, with our suppliers, welcome our customers in strict adherence to sanitary measures



WE ARE MAKING PROGRESS ON ALL OUR PILLARS (2/3)

Avoided virgin raw

materials

vs. 2017



Non-recovered waste

and distribute our products, solutions to develop the circular economy

Recyclable packaging

vs. 2017

Recycled or bio-sourced content on packaging



CLIMATE CHANGE: WE ARE IDEALLY POSITIONED TO PLAY A MAJOR ROLE IN THE EUROPEAN RENOVATION WAVE





-55%

greenhouse gas emissions*



-18% energy consumption for heating and cooling*



x2 building energy efficiency renovation rate objective



Renovation wave: 35m buildings

to be renovated by 2030, priority to public buildings, such as **schools** and **hospitals**



€275bn Annual additional investment needs in building renovation

* Compared to 1990



Renovation in the EU: >€10bn annual sales for Saint-Gobain



CLIMATE CHANGE: DECARBONIZED SOLUTIONS PROVIDER



Sales contributing directly or indirectly to lower CO₂ emissions



Sales for the renovation market*



Eclaz Glass +20% energy efficiency +10% thermal insulation +10% solar gain



New glass wool -40% CO₂ emissions thanks to energy savings



External thermal insulation 30% heating savings Gain of up to **3** energy classes



Sekurit solutions Thermally insulating glazing for greater autonomy of electric vehicles +30km autonomy





Growth in electric vehicle mobility**

* Estimation ** In 2019

CLIMATE CHANGE: EXAMPLES OF AVOIDED EMISSIONS

Saint-Gobain CO₂ emissions in one year (scope 1+2) **10.8Mt** >x100 -1,200Mt

Avoided emissions thanks to our insulation solutions sold in a year¹

Example of Glass wool

A typical ISOVER glass wool product has amortized the CO₂ emitted in its production, transport & disposal just **3 months** after installation





1. Internal methodology developed in partnership with EY Sustainable Performance & Transformation: Avoided emissions calculated as difference between greenhouse gas emissions associated with product Life Cycle Analyses & gain unlocked by the product vs. a reference basic solution multiplied by its lifespan (e.g 30 years for insulation, 50 for glass). Reference solution & scenario defined for each product in portfolio

WE ARE MAKING PROGRESS ON ALL OUR PILLARS (3/3)

Inclusion & diversity

5

Have broad diversity within the teams to build an open and engaging corporate culture

Increase diversity				
91.4%	Global Diversity Index	۴V		
		В		
24.2%	women managers vs. 17.5% in 2010	В		
		N		
17.1%	women senior managers vs. 5% in 2010			
		3		

Our achievements

Promote diversity Women In Network'

Be inclusive

Bloomberg Gender-Equality Index

New diversity objective

30% Women on average on all our business ExCos by 2025



For and with our employees

Employees responding to satisfaction survey 78%

79.1% Employees received training in 2019

9% of shares held by employees through PEG¹

With local communities as recognized trusted **local** partner

More than 65,000 beneficiaries of the Saint-Gobain Foundation programs in 15 countries

For and with the families of our employees



Social protection program launched for all the employees and their families





Our CO₂ Roadmap

Embedded in our Sustainability Roadmap

Solidifies our status as an ESG leader



OUR ACTIONS ARE REFLECTED IN POSITIVE ESG RATINGS

Agency	Saint-Gobain rating	Comparative elements			
			In	Indexes	
	LOW ESG risk	Rank 7/124 in building materials industry group			
MSCI 🌐	Α		MSCI (1) MSCI ESG Leaders Indexes	STO	
SS- <mark>o</mark> ekom►	Prime (C+)	Among top 10% in industry			
vigequiris	52/100 , Robust	Ranked 3/26 in sector	Third party	y coll	
Bloomberg	Included in Gender-Equality Index	Only 325 companies globally included in index	SCIENCE		
	Member of « Climate Change A list »	182 companies globally in list >8,300 participating	DRIVING AMBITIOUS CORPORATE CLIMATE ACTION		
WSJ	20 th on list of Top 100 most sustainably managed companies	Out of more than 5,500 publicly traded businesses assessed			

SAINT-GOBAIN

2020

FTSE4Good

CONCLUSION: SAINT-GOBAIN, AN ESG LEADER

Environmental

A key solution provider

for energy efficiency and lower carbon alternatives

Net-zero Carbon by 2050, with new 2030 targets: -33% scope 1+2, -16% scope 3

Circular economy: +30% avoided virgin raw materials by 2030 by further increase in recycled content; -80% non recovered waste; 100% recyclable packaging; >30% recycled or biosourced content on packaging

Social

- **Safety:** accident reduction
- Social Protection program: 'CARE by Saint-Gobain'
- Diversity: 30% women on average on all our business ExCos by 2025

Business Ethics training:

- for 100% new managers in first year
- Social dialogue: 1,437 social agreements in 2019
- Foundation: 40 projects
 sponsored in 15 countries; more than
 65,000 beneficiaries of the
 Foundation programs

Governance

Independent directors: 73%

of the board & Lead Independent Director

- Diversity: 45% women on Board
- 2 employee directors on Board and one representative of the employees shareholders
- Management compensation includes ESG objectives
- Corporate Social Responsibility Board Committee
- Specific training for board members: climate change, circular economy, biodiversity





MAKING THE WORLD **A BETTER** HOME





Appendix



SBT VALIDATED OUR OBJECTIVES



Science-Based Targets

- Platform set up during COP21
- 4 partner organizations:



• Trusted organization considered as reference (TCFD,...)



Scenarios and targets

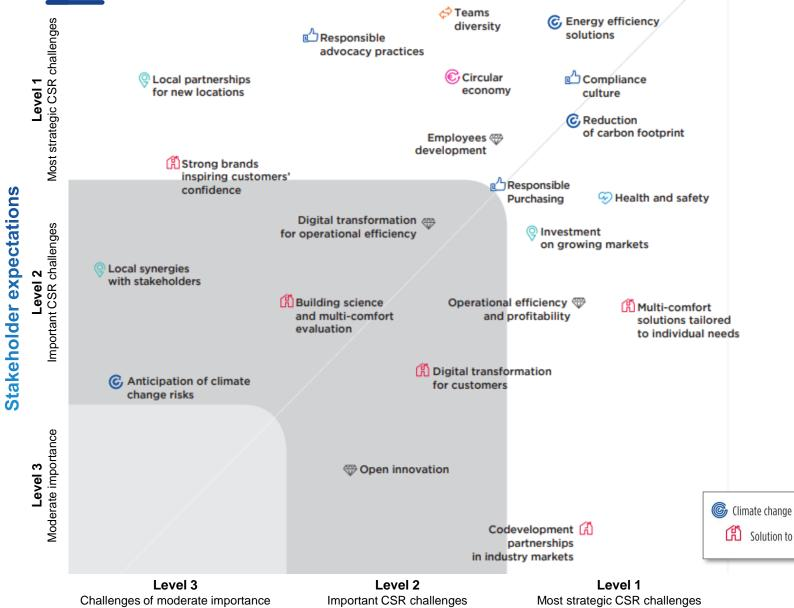
- Scenarios developed to help organizations define their medium term objectives (5 to 15 years)
- >1,000 companies involved of which 500 have mid-term objectives approved
- Long term approach to reach carbon neutrality in line with 2019 pledge
- Saint-Gobain commitment:



Commit to Net Zero carbon by 2050 & follow at least the path of "Well below 2°C" scenario



MATERIAL ISSUES ARE MAPPED AND MONITORED CLOSELY



Matrix built in 3 stages

- Identification of the key challenges based on a review of publicly available information published by the Group, relative to its activities and its environment
- Sharing these challenges with key stakeholders
- Ranking the challenges by comparing stakeholder expectations with the vision of Group management

Used as a basis for our CSR Roadmap

Climate change Aresponsible business practices
 Climate change
 Responsible business practices
 Diversity
 Health and safety
 Operational excellence
 Solution to improve wellbeing and daily life
 Circular economy
 Creation of local value



Vision of Group Management

WE FOCUS ON SOLUTIONS WITH THE BEST LIFE CYCLE PERFORMANCE

Illustration: Insulation solutions

